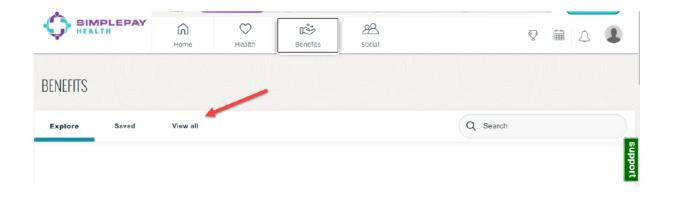


HOW TO FIND A DOCTOR AND COMPARE COSTS

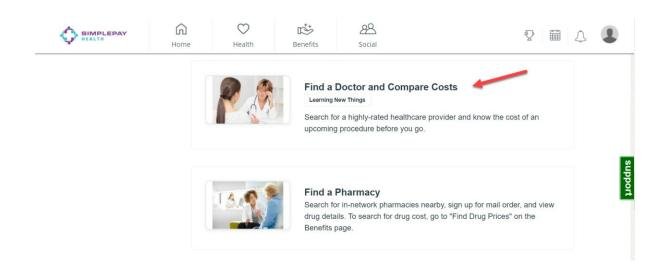
Step 1: Sign into simplepayhealth.com and click on the "Benefits" tab.



Step 2: To find a doctor and compare costs, click "View all".

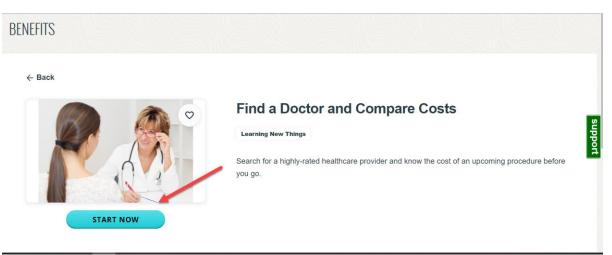


Step 3: Scroll down the list of benefit cards and click on "Find a Doctor and Compare Costs".





Step 4: Click on "START NOW".



Step 5: Select the family member that is searching for a doctor.



Step 6: Type in the procedure or service required, such as "Doctor Visit".

	:
SIMPLEPAY	
What service are you curious about?	
Type 'Doctor Visit' and choose a type to find physicians by specialty, or choose a procedure like 'Tonsillectomy' to find surgical and imaging providers	
Doctor Visit	
Office Visit for New Patient: Normal	
Contact Your Health Pro 🕥	



HOW TO FIND A DOCTOR AND COMPARE COSTS

Step 7: Select the type of doctor you are searching for by specialty.

	SIMPLEPAY HEALTH	
×	What type of doctor are you looking for?	
	Dermatology	
	Diagnostic Radiology	
	Endocrinology	
	ENT	
	Family Practice	

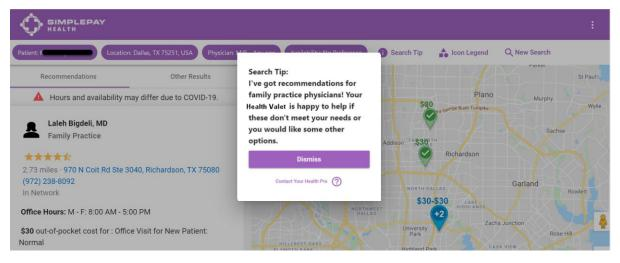
Step 8: Type in the specific area you are searching for and answer the next set of search questions.

SIMPLEPAY HEALTH	Do you have any preferences? Select Preferred Physician Gender Male	
What area do you prefer?	⊖ Female	
Search for a location	Either	
75251	Select Preferred Physician Age	
Dallas, TX 75251, USA	Any	
Contact Your Health Pro (?)	0 30-39	
	0 40-59	
	0 60+	
Do you ha	ave a specific Doctor you want us to include?	
Search a Do	octor's name (Optional)	
	< Previous Skip >	
	Contact Your Health Pro	

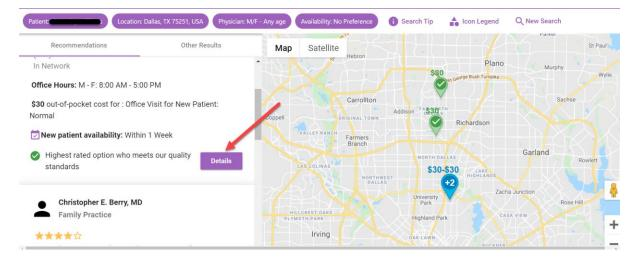


HOW TO FIND A DOCTOR AND COMPARE COSTS

Step 9: Results will populate along with our recommendations for top tiered doctors closest to you.



Step 10: Click on the "Details" tab to see a doctor's details such as cost, hours, location, etc.



THANK YOU!

MORE QUESTIONS? www.simplepayhealth.com healthvalet@simplepayhealth.com 800.606.3564